Semflex

High Performance Test Cable Assembly

HPI Series 450 Group



Emerson Network Power Connectivity Solutions

offers the Semflex HPI 450 test cable assembly series. This line incorporates high performance HPI450 cable with equally high performance connectors providing excellent test cables for a wide range of applications up to 12 GHz. These assemblies feature low loss triple shielded cable with a standard Polyurethane jacket and optional FEP Teflon® and jacket. The triple shielded construction of these cables give outstanding shielding effectiveness of greater than -90dB at 18GHz. The precision stainless steel connector designs include: N, TNC, HC and SC and 7/16, in which both jack and plugs, right angles, bulkheads and four hole flangs are available. All the connector interfaces are designed to meet MIL-C-39012, MIL-STD-348a or applicable industry specifications. These cable assemblies feature low loss, excellent VSWR, and good phase stability over a wide range of applications up to 12 GHz.

Key Features & Benefits

- Precision high performance stainless steel connectors
- Low loss PTFE tape Dielectric
- Polyurethane outer jacket; options include FEP, Nomex®
- Triple shielded for >-90 dB leakage at 12GHz

Applications

- High performance, low loss, RF signal distribution
- High temperature (+200° C)
- Low temperature(-65°C)
- High power signal distribution

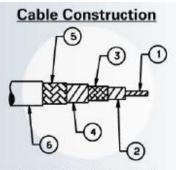
Available Connectors

- TNC, N, SC, HN, 7/16
- Straight, right angle, swept right angle male; straight, flange and bulkhead female

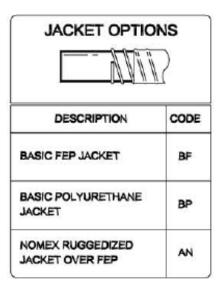


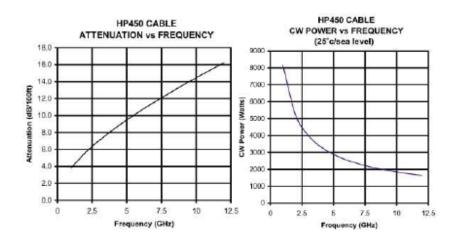


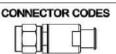




- 1. Center conductor: Silver plated copper *
- 2. Dielectric: Microporous PTFE tape
- 3. Outer conductor: Silver plated copper flat braid*
- 4. Shield interlayer: Metalized tape
- 5. Braid: Silver plated copper round braid *
- Jacket options: Extruded FEP, polyurethane, Nomex * Silver plating per ASTM-B-298

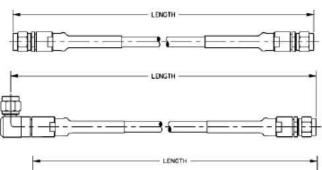







STYLE	MALE			FEMALE		
	STR	RA	SWEPT RA	STR	BULKHD	FLANGE
N TYPE	N1	N2	NB	N3	N4	N5
TNC	T1	T2	TB	T3	T4	T5
SC	SC1	SC2	SC8	SC3	SC4	SC5
HN	HN1			HN3		
7-16	G1	G2		G3	G4	G5

HOW TO MEASURE LENGTH







Whilst due care has been taken to ensure the contents of this data sheet are accurate, Emerson Network Power Connectivity Solutions cannot accept liability for any errors or omissions that may occur. We reserve the right to alter specifications of products without prior notice. Emerson Network Power and the Emerson Network Power logo are trademarks and service marks of Emerson Electric Co. 2010 Emerson Electric Co. pi-HPI-450.pdf

299 Johnson Ave. Waseca, MN 56093 1-800-247-8256

Additional Specifications

Assemby			
Connectors	TNC, N, SC, HN, 7/16 straight, right angle, swept right angle male; straight, flange and bulkhead female		
Cable size	.520 inches, nominal outer diameter (Polyurethane)		
Electricals			
Velocity of Propagation	76.5%		
RF Leakage Min. @ 18GHz	-90 dB/ft		
Impedance	50 Nominal		
Capacitance	27 pF/ft 88.58 pF/m		
Delay	1.34 ns/ft 4.40 ns/m		
Breakdown Voltage	>15kV		
Phase Stability vs. Flexure	<.003 deg (deg of bend per GHz)		
Mechanical/ Environmental			
Nominal Diameter	0.520 inches 1.32 cm		
Minimum Bend Radius	2.5 inches 6.35 cm		
Temperature	-65 °C to + 200°C		
Weight	0.21 lb./ft 312g/m		
Materials and Finishes Connector			
Body	Stainless Steel		
Nut	Stainless Steel		
Gasket	Silicon Rubber		
Contact	BeCu / Gold plated		
Insulator	PTFE		
Materials and Finishes Cable			
Cable Jacket	Polyurethane		
Outer Shield	Silver Copper		
Inter Shield	Aluminum Polymer		
Inter Conductor	Silver Copper		
Dielectric	Micro-porous PTFE		
Center Conductor	Silver Copper		

Connectivity Solutions

Whilst due care has been taken to ensure the contents of this data sheet are accurate, Emerson Network Power Connectivity Solutions cannot accept liability for any errors or omissions that may occur. We reserve the right to alter specifications of products without prior notice.

Emerson Network Power and the Emerson Network Power logo are trademarks and service marks of Emerson Electric Co. 2010 Emerson Electric Co. pi-HPI-450.pdf