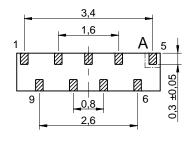
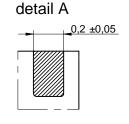
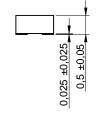
Dimensions: [mm]







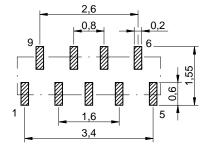






Scale - 10:1

Recommended Land Pattern: [mm]



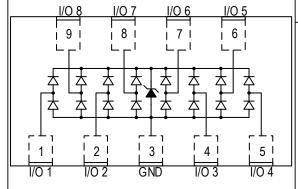
Scale - 10:1

Absolute Maximum Ratings (Ambient Temperature 25°C):

Properties	Test conditions		Value	Unit
(Reverse) Peak Pulse Current	$t_{p} = 8/20 \mu s$	I _{Peak}	4	Α
ESD Air Discharge Capability 1)		V _{ESD Air}	15	kV
ESD Contact Discharge Capability ²⁾		V _{ESD Contact}	10	kV
Channels	8			

¹⁾ in positive and negative polarity 2) in positive and negative polarity

Schematic:



General Information:

It is recommended that the temperature of the component does not exceed +85°C under worst case conditions

	Storage Temperature (in original packaging)	-20 °C up to +60 °C			
	Operating Temperature	-55 °C up to +85 °C			
Test conditions of Electrical Properties: +20°C, 33% RH if not specified different					

 $V_{Ch\ Clamp\ ESD}$ was measured by Transmission Line Pulsing (TLP) System. TLP conditions: Z0=50 Ω , tp=100ns, tr=1ns

Compliant: IEC 61000-4-2 and -5

ORDER CODE

Product Marking:

Pin 1	•
Marking	W1481

Würth Elektronik eiSos GmbH & Co. KG **EMC & Inductive Solutions**

Max-Eyth-Str. 1 74638 Waldenburg

Tel. +49 (0) 79 42 945 - 0

www.we-online.com eiSos@we-online.com



WÜRTH ELEKTRONIK

CREATED KaS	CHECKED ROD	GENERAL TOLERANCE DIN ISO 2768-1m			
DESCRIPTION					

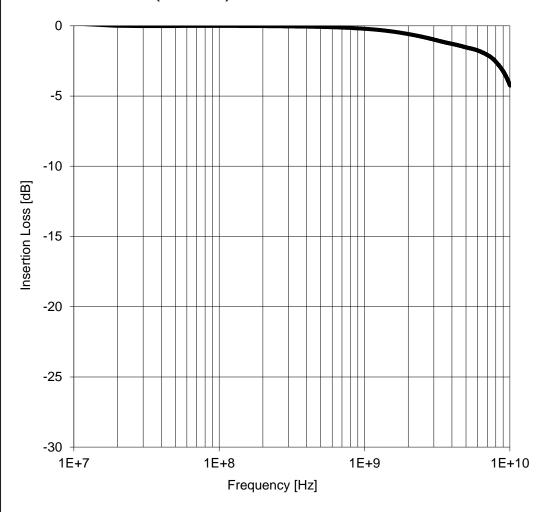
WE-TVS TVS Diode – Super Speed Series

824014881 REVISION STATUS DATE (YYYY-MM-DD) BUSINESS UNIT PAGE 1/8 001.000 Valid 2017-07-13 eiSos DFN3810-9L

Electrical Properties:

Properties	Test conditions			Value		Unit
Properties	Test conditions		min.	typ.	max.	Ullit
Channel Operating Voltage	I/O to GND	V _{Ch}			1.2	V
(Reverse) Breakdown Voltage	Sreakdown IBR = 1 mA; I/O to GND		4.5			V
Channel (Reverse) Leackage Current					0.5	μА
Forward Voltage	I _F =15mA; GND to I/O	V _F	0.6	0.9	1.2	٧
(Channel) Input Capacitance	V _{GND} =0V V _{I/0} =1V, f=1MHz, I/O to GND	C _{Ch}		0.35	0.5	pF
Channel to Channel Input Capacitance	V _{GND} =0V V _{I/O} =1V, f=1MHz, between I/O pins	C _{Cross}		0.03	0.08	pF
Channel ESD Clamping Voltage	nel ESD IEC 61000-4-2 +8kV (TLP=16A) Contact Mode I/O to GND			7		V

Insertion Loss SDD21 (I/O to GND):





Transmission Line Pulsing (TLP) Measurement: Variation of CIO vs. VIO: 18 0.80 16 0.70 14 0.60 12 Capacitance [pF] 0.40 0.40 TLP Current [A] 10 8 0.30 6 0.20 4 0.10 I/O to GND f = 1MHz0.00 0 6 0 2 4 8 10 TLP Voltage [V] Voltage [V] CHECKED GENERAL TOLERANCE PROJECTION METHOD CREATED Würth Elektronik eiSos GmbH & Co. KG EMC & Inductive Solutions KaS RoD DIN ISO 2768-1m Max-Eyth-Str. 1 74638 Waldenburg **WE-TVS TVS Diode – Super Speed** Tel. +49 (0) 79 42 945 - 0 **Series** ORDER CODE www.we-online.com 824014881 eiSos@we-online.com

WÜRTH ELEKTRONİK

DATE (YYYY-MM-DD)

2017-07-13

REVISION

001.000

DFN3810-9L

STATUS

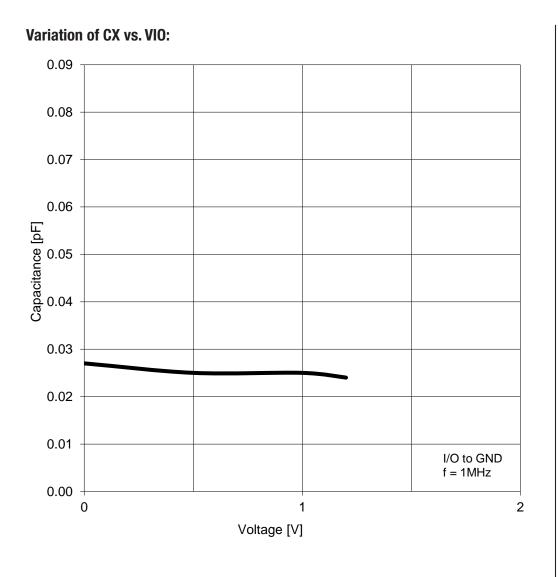
Valid

BUSINESS UNIT

eiSos

PAGE

3/8



CREATED CHECKED GENERAL TOLERANCE PROJECTION METHOD KaS RoD DIN ISO 2768-1m **WE-TVS TVS Diode – Super Speed** Series ORDER CODE 824014881 DATE (YYYY-MM-DD) BUSINESS UNIT REVISION STATUS PAGE 001.000 Valid 4/8 DFN3810-9L 2017-07-13 eiSos **WÜRTH ELEKTRONİK**

Würth Elektronik eiSos GmbH & Co. KG EMC & Inductive Solutions

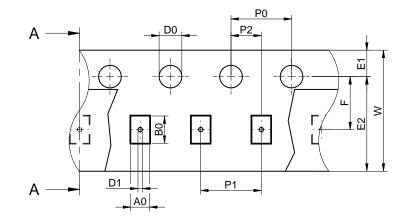
Max-Eyth-Str. 1 74638 Waldenburg

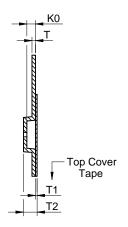
Tel. +49 (0) 79 42 945 - 0

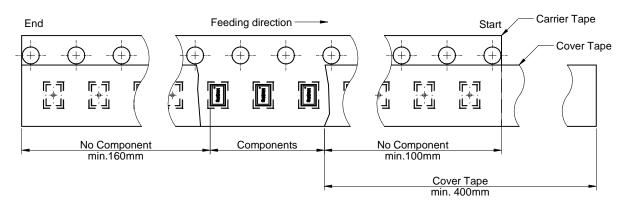
www.we-online.com

eiSos@we-online.com

Packaging Specification - Tape and Reel: [mm]

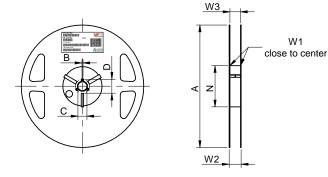






packaging is reffered to the international standard IEC 60286-3:2013

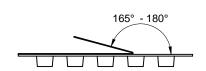
		A0	B0	W	T	T1	T2	K0	P0	P1	P2	D0	D1	E1	E2	F	Tape Type 2a	VPE / packaging unit
tolerance		typ.	typ.	+0,3/-0,1	max.	max.	typ.	typ.	$\pm 0,1$	±0,05	±0,05	+0,1/-0,0	min.	$\pm 0,1$	min.	$\pm 0,05$		pcs.
ciza	1610	12	4.0	12.0	0.25	0.1	1.05	0.7	4.0	4.00	2.0	1.5	0.30	1 75	6 25	5.5	Polystyrene	3000





PROJECTION

tolerance		± 2,0	min.	min.	min.	min.	+ 2	max.	min.	max.
Tane width	12 mm	178.00	1.50	12.80	20.20	50.00	12.40	18.40	11.90	15.40



		Pull-of force
Tape width	12 mm	0,1 N - 1,3 N

Würth Elektronik eiSos GmbH & Co. KG
EMC & Inductive Solutions

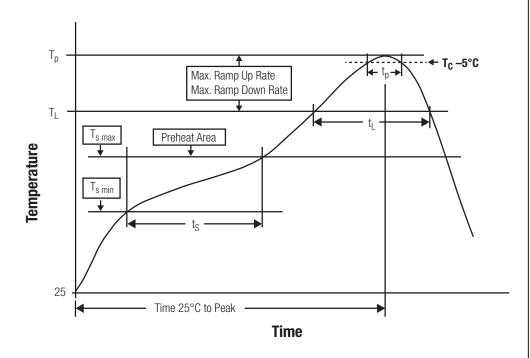
Max-Eyth-Str. 1
74638 Waldenburg
Germany
Tel. +49 (0) 79 42 945 - 0

www.we-online.com
eiSos@we-online.com

	KaS	RoD		DIN ISO 2768-1m		METHOD		<u>)</u> -				
		TVS Dioc	de – Sı	iper Speed								
0-	Series	Series					ORDER CODE					
<u>~</u>					82401	4881						
_	SIZE	REVISION	STATUS		DATE (YYYY-MM-DE	0)	BUSINESS UNIT		PAGE			
0-	DFN3810-9L	001.000	Valid		2017-07-13		eiSos		5/8			

GENERAL TOLERANCE

Classification Reflow Profile for SMT components:



Classification Reflow Soldering Profile:

Profile Feature		Value
Preheat Temperature Min	T _{s min}	150 °C
Preheat Temperature Max	T _{s max}	200 °C
Preheat Time t_s from $T_{s min}$ to $T_{s max}$	t _s	60 - 120 seconds
Ramp-up Rate (T _L to T _P)		3 °C/ second max.
Liquidous Temperature	T _L	217 °C
Time t_L maintained above T_L	t _L	60 - 150 seconds
Peak package body temperature	T _p	see table below
Time within 5°C of actual peak temperaure	t _p	20 - 30 seconds
Ramp-down Rate (T _L to T _P)		6 °C/ second max.
Time 25°C to peak temperature		8 minutes max.

refer to IPC/ JEDEC J-STD-020E

Package Classification Reflow Temperature:

Properties	Volume mm³ <350	Volume mm ³ 350-2000	Volume mm³ >2000
PB-Free Assembly Package Thickness < 1.6 mm	260 °C	260 °C	260 °C
PB-Free Assembly I Package Thickness 1.6 mm - 2.5 mm	260 °C	250 °C	245 °C
PB-Free Assembly I Package Thickness \geq 2.5 mm	250 °C	245 °C	245 °C

refer to IPC/ JEDEC J-STD-020E

Würth Elektronik eiSos GmbH & Co. KG EMC & Inductive Solutions		KaS	RoD		GENERAL TOLERANCE DIN ISO 2768-1m		PROJECTION METHOD			
Max-Eyth-Str. 1 74638 Waldenburg Germany Tel. +49 (0) 79 42 945 - 0		1	TVS Diod	le – Sı	iper Speed					
www.we-online.com eiSos@we-online.com	Series						824014881			
	WÜRTH ELEKTRONIK	DFN3810-9L	REVISION 001.000	status Valid		DATE (YYYY-MM-DD 2017-07-13		BUSINESS UNIT eiSos	PAGE 6/8	

Cautions and Warnings:

The following conditions apply to all goods within the product series of WE-TVS Super Speed of Würth Elektronik eiSos GmbH Co. KG:

General:

All recommendations according to the general technical specifications of the data-sheet have to be complied with. Further, the TVS Diode is not designed for voltage stabilization with continuous power dissipation.

The disposal and operation of the product within ambient conditions which probably alloy or harm the component surface has to be avoided.

The exposure of steam, saline spray, atmosphere with reduced oxygen content, corrosive gases, rain or condensation and direct sunlight shall be prohibited.

If the product is potted in customer applications, the potting material might shrink and react chemically during and after hardening. According to this the product is exposed to the pressure and material of the potting material with the effect that the plastic body and termination is possibly damaged by this pressure or the chemically reaction and so the electrical as well as the mechanical characteristics and the life time are in danger to be affected. After the potting material is cured, the plastic body and termination of the product have to be checked if any reduced electrical or mechanical functions or destructions have occurred.

The responsibility for the applicability of customer specific products and use in a particular customer design is always within the authority of the customer. All technical specifications for standard products do also apply for customer specific products.

Cleaning agents that are used to clean the application might damage or change the characteristics of the component, body, pins or termination and might reduce the life time.

Direct mechanical impact to the product shall be prevented as the ceramic material of the ceramic body could flake or in the worst case it could break.

Signals operated continuously with a high ratio of direct-current voltage might have an influence on the product life time.

Product specific:

Follow all instructions mentioned in the data sheet, especially:

- The solder profile has to be complied with according to the technical reflow soldering specification, otherwise no warranty will be sustained.
- All products shall be used before the end of the period of 12 months based on the product date-code, if not a 100% solderability can't
 be warranted.

Violation of the technical product specifications such as exceeding the nominal rated voltage will result in the loss of warranty.

The general and product specific cautions comply with the state of the scientific and technical knowledge and are believed to be accurate and reliable; however, no responsibility is assumed for inaccuracies or incompleteness.

	WÜRTH ELEKTRONIK	DFN3810-9L	REVISION 001.000	status Valid		DATE (YYYY-MM-DD 2017-07-13	· ·	BUSINESS UNIT eiSos	PAGE 7/8
Max-Eyth-Str. 1 74638 Waldenburg Germany Tel. +49 (0) 79 42 945 - 0 www.we-online.com elSos@we-online.com		WE-TVS TVS Diode – Super Speed Series				ORDER CODE 824014881			
Würth Elektronik eiSos GmbH & Co. KG EMC & Inductive Solutions		KaS	RoD		DIN ISO 2768-1m		PROJECTION METHOD		

Important Notes

The following conditions apply to all goods within the product range of Würth Elektronik eiSos GmbH & Co. KG:

1. General Customer Responsibility

Some goods within the product range of Würth Elektronik eiSos GmbH & Co. KG contain statements regarding general suitability for certain application areas. These statements about suitability are based on our knowledge and experience of typical requirements concerning the areas, serve as general guidance and cannot be estimated as binding statements about the suitability for a customer application. The responsibility for the applicability and use in a particular customer design is always solely within the authority of the customer. Due to this fact it is up to the customer to evaluate, where appropriate to investigate and decide whether the device with the specific product characteristics described in the product specification is valid and suitable for the respective customer application or not.

2. Customer Responsibility related to Specific, in particular Safety-Relevant Applications

It has to be clearly pointed out that the possibility of a malfunction of electronic components or failure before the end of the usual lifetime cannot be completely eliminated in the current state of the art, even if the products are operated within the range of the specifications. In certain customer applications requiring a very high level of safety and especially in customer applications in which the malfunction or failure of an electronic component could endanger human life or health it must be ensured by most advanced technological aid of suitable design of the customer application that no injury or damage is caused to third parties in the event of malfunction or failure of an electronic component. Therefore, customer is cautioned to verify that data sheets are current before placing orders. The current data sheets can be downloaded at www.we-online.com.

3. Best Care and Attention

Any product-specific notes, cautions and warnings must be strictly observed. Any disregard will result in the loss of warranty.

4. Customer Support for Product Specifications

Some products within the product range may contain substances which are subject to restrictions in certain jurisdictions in order to serve specific technical requirements. Necessary information is available on request. In this case the field sales engineer or the internal sales person in charge should be contacted who will be happy to support in this matter.

5. Product R&D

Due to constant product improvement product specifications may change from time to time. As a standard reporting procedure of the Product Change Notification (PCN) according to the JEDEC-Standard inform about minor and major changes. In case of further queries regarding the PCN, the field sales engineer or the internal sales person in charge should be contacted. The basic responsibility of the customer as per Section 1 and 2 remains unaffected.

6. Product Life Cycle

Due to technical progress and economical evaluation we also reserve the right to discontinue production and delivery of products. As a standard reporting procedure of the Product Termination Notification (PTN) according to the JEDEC-Standard we will inform at an early stage about inevitable product discontinuance. According to this we cannot guarantee that all products within our product range will always be available. Therefore it needs to be verified with the field sales engineer or the internal sales person in charge about the current product availability expectancy before or when the product for application design-in disposal is considered. The approach named above does not apply in the case of individual agreements deviating from the foregoing for customer-specific products.

7. Property Rights

All the rights for contractual products produced by Würth Elektronik eiSos GmbH & Co. KG on the basis of ideas, development contracts as well as models or templates that are subject to copyright, patent or commercial protection supplied to the customer will remain with Würth Elektronik eiSos GmbH & Co. KG does not warrant or represent that any license, either expressed or implied, is granted under any patent right, copyright, mask work right, or other intellectual property right relating to any combination, application, or process in which Würth Elektronik eiSos GmbH & Co. KG components or services are used.

8. General Terms and Conditions

Unless otherwise agreed in individual contracts, all orders are subject to the current version of the "General Terms and Conditions of Würth Elektronik eiSos Group", last version available at www.we-online.com.

